## dormakaba 🚧



# BTS 80 BTS 75 V BTS 75 R

Floor Springs

## Universal application, individual functions and assured quality

Whether standard, narrow or wide, whether LH, RH, or single or double action – dormakaba BTS 80 and BTS 75 floor springs are designed for all types of door. A comprehensive program of accessories ensures that they can be used successfully with a wide variety of door constructions and floor coverings. Thanks to a wide range of functions, which can be individually selected to suit different requirements, dormakaba BTS 80 and BTS 75 floor springs offer maximum reliability and quality.

#### Certified to ISO 9001.

### Benefits

#### For the trade

- Reduced stock requirements because of separate, interchangeable spindles.
- Slim product range offering all key functions.

#### For the installer

- Suitable for installation with LH or RH single and double action doors.
- Interchangeable spindles enable easy adaptation to structural conditions-even when retrofitted.

#### For the architect/specifier

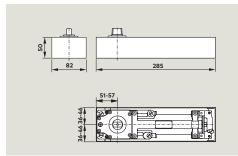
- · Concealed installation for maximum visual elegance.
- All essential functions provided.
- Proven, robust design capable of withstanding leaf weights of up to 300 kg (BTS 80).

#### For the user

- Constant, temperature-independant closing cycle.
- Highly efficient mechanism gives maximum user convenience.

BTS 80

BTS 75 V

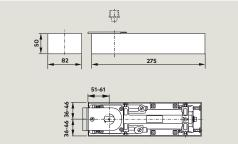


Data and features			BTS 80		BTS 75 V	BTS 75 R
Spring strength (EN)	3	3 4 6			2–5	
Spring strength adjus	tment	-	-	-	٠	٠
Standard and external doors <sup>1)</sup>	≤ 950 mm ≤ 1100 mm ≤ 1250 mm ≤ 1400 mm	•	- • -	-	 • 	-
Fire and smoke check	doors	-	-	-	•	•
Max. leaf weight (kg)			300		120	160
Non-handed, suitable single and double acti			•		•	•
Closing speed adjustable by value	175° –  0° 175° – 15° 15° –  0°		- •	- • •		
Backcheck, mechanico	al		٠		٠	٠
Delayed action adjust (selectable alternative hold-open feature)		•		-	-	
Hold-open	Adjustable Fixed 90° Fixed 105°		• - -		- •	- • -
Coverplate secure to	cement box floor spring		-		-	•
Weight in kg			7.1		3.0	3.1
Dimensions in mm	Length Width Height		341 78 60	285 82 50	285 82 50	
Floor spring tested to		•		•	•	
<b>CE</b> -mark for building p (products with factor do not carry a CE ma		_		•	•	

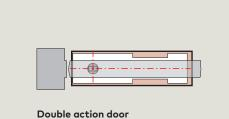
• yes – no

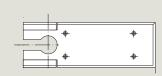
<sup>1)</sup> For particularly heavy doors and doors which have to close against wind resistance, we recommend the dormakaba BTS80.

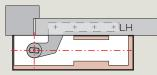




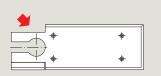
## **Application and Installation**



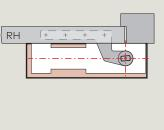


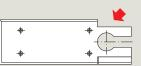


#### Single action door



Application for LH offset pivoted door

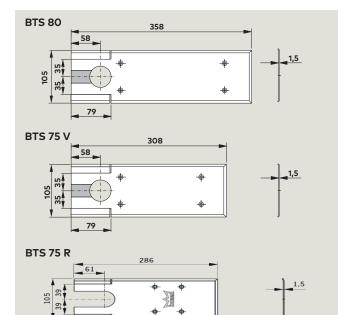




Application for RH offset pivoted door

## Accessories

75



Calculating the necessary length of spindle extension:

Calculating the necessary length of spindle extension: Extension = **X** – Floor clearance (normally 8 mm) Collar height **Z** of the extended spindle inserts = Spindle extension length + 3 mm (collar height of the standard spindle insert)

#### Universal cover plate

Adaptable to right or left hand single action applications by simply snapping off the appropriate pre-blanked corner sections. For double action doors, the corner sections remain in place. The universal cover plate is available in stainless steel or satin brass (material thickness 1.5 mm).

BTS75V (unit uses standard fixing cover plate)

BTS75 R (\*unit uses clamp fixing cover plate)

#### Spindles

A range of interchangeable spindles is available to provide greater floor clearance if required (e.g. doors with thresholds, carpeted floors etc).

Special spindles available on application: e.g. with flat face profile and 3° offset or square section; spindles for non-dormakaba-specific accessories are also available.

#### dormakaba 2300 sealing compound

For filling cavities between the floor spring body and the cement box to protect against moisture penetration

Information about other accessories such as **door straps and top centres** can be found in the "Accessories for dormakaba BTS Floor Springs" leaflet

## Standard equipment and accessories

BTS 80 floor	BTS 75 V floor	BTS 75 R floor	Spindles												5	2300 sealing	
spring	spring	spring	Ð	ł	Ð			}		Ĵ		ĺ					compound
			dard	면 Extended spindles (extension in mm)										0,5 kg			
			Standard	5	7,5	10	12,5	15	20	25	28	30	35	40	45	50	
			45200401	45200402	45200403	45200404	45200419	45200405	45200406	45200407	45200414	45200408	45200409	45200410	45200411	45200412	45090086
Including ceme	nt box and stand	ard spindle															
EN 3 80120000	EN 1-4 61701000		•	Δ	$\bigtriangleup$	Δ	$\bigtriangleup$	Δ	$\bigtriangleup$	Δ	Δ	$\triangle$	Δ	Δ	$\bigtriangleup$	Δ	Δ
EN 4 80110000	EN 1–4 with hold-open at 90° 61701200		•	Δ	Δ	Δ	Δ	Δ	Δ	Δ	Δ	Δ	Δ	Δ	Δ	Δ	Δ
EN 6 80130000	EN 1-4 with hold open at 105° 61701300		•	Δ	Δ	Δ	Δ	Δ	Δ	Δ	Δ	Δ	Δ	Δ	Δ	Δ	Δ
Including ceme	nt box without s	pindle					_										
EN 3 80120001	EN 1-4 61701001	EN 2-5 61855001	$\bigtriangleup$	Δ	$\bigtriangleup$	Δ	$\triangle$	Δ	Δ	Δ	Δ	Δ	Δ	Δ	Δ	Δ	Δ
EN 4 80110001	EN 1–4 with hold-open at 90° 61701201	EN 2-5 61855201	Δ	Δ	Δ	Δ	Δ	Δ	Δ	Δ	Δ	Δ	Δ	Δ	Δ	Δ	Δ
EN 6 80130001	EN 1-4 with hold-open at 105° 61701301		Δ	Δ	Δ	Δ	Δ	Δ	Δ	Δ	Δ	Δ	Δ	Δ	Δ	Δ	Δ
Universal cove	r plate																
46700000	46700059	46700060	Stai	nless	stee				_		2						
/ 6700100	/ 6700159	46700160	Satin brass														

**Specification Text** 

46700159

#### **BTS 80**

46700100

Universal non-handed floor spring conforming to DIN EN 1154 for single and double action doors up to max.300 kg leaf weight.

With adjustable closing speed and closing action from approx. 175°, with hydraulically fully controlled closing cycle and backcheck. With integral pressure compensation feature for temperatureindependent hold-open between 75° and 175° (removable). With adjustable hold-open start point and delayed action (end of delayed action range adjustable between 75° and 105°). Including cement box. **Size** EN 3 EN 4 EN 6

#### Accessories

Spindle
 standard
 ... mm extension
 special design...

46700160

Universal cover plate
 (1.5 mm thick)
 stainless steel
 satin brass

Sealing compound

#### Make:

dormakaba BTS 80

#### BTS 75 V

Satin brass

Universal floor spring conforming to DIN EN 1154, non-handed unit suitable for LH and RH single and double action doors up to 120 kg leaf weight, with adjustable spring strength (size EN 1 – 4) and closing speed, with closing action operational from approx. 175°. Featuring hydraulically fully controlled closing cycle and backcheck.

Including cement box.

#### Models

-

With spindle
 Without spindle

Fixed hold-open at 90°
 Fixed hold-open at 105°

• Floor spring with spindle

\_ i ived Hold-open at 10

## Accessories

standard ... mm extension special design...

 Universal cover plate (1.5 mm thick)
 stainless steel
 satin brass

Sealing compound

**Make :** dormakaba BTS 75 V

#### BTS 75 R

 $\triangle$  Accessories

Universal floor spring conforming to DIN EN 1154, non-handed unit suitable for LH and RH single and double action doors up to 160 kg leaf weight, with adjustable spring strength (size EN 2 - 5) and closing speed, with closing action operational from approx. 175°. Featuring hydraulically fully controlled closing cycle and backcheck. Including cement box.

#### Models

Without spindleFixed hold-open at 90°

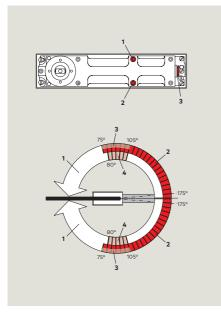
#### Accessories

- Spindle
- standard
- ... mm extension
  special design...
- Clamp fix cover plate
- (1.5 mm thick)
- stainless steel
- satin brass
- Sealing compound

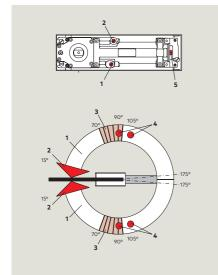
Make : dormakaba BTS 75 R

## Standard and optional functions of the BTS 80

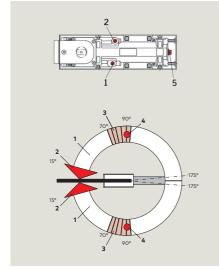
#### BTS 80



#### BTS 75 V







- 1 Adjustable closing speed
- 2 Hold-open range or delayed action range
- **3** Adjustment range point at which hold-open begins, or end of delayed action range (approx. 75° to 105°).
- 4 Mechanical backcheck (from approx. 80°)

#### Hydraulic hold-open

The integrated hold-open function allows the door tobe held open at any angle between  $75^{\circ}$  and  $175^{\circ}$ . The angle at which the holdopen function begins can be adjusted in the range of  $75^{\circ}$  to  $105^{\circ}$ .

#### Backcheck

The integrated mechanical backcheck function protects the wall and door from damage caused by excessively vigorous opening.

#### **Delayed** action

The delayed action function slows the door closing speed, thereby allowing disabled persons, mothers with pushchairs, staff with trolleys or hospital gurneys etc. to pass through the door without problem.

- 1 Adjustable closing speed in the range  $175^{\circ}$   $15^{\circ}$
- ${\bf 2}\,$  Adjustable closing speed in the range 15° 0°
- **3** Mechanical backcheck (from approx. 70°)
- 4 Fixed hold-open at 90° or 105° (option)
- **5** Adjustable spring strength (EN 1-4)

#### **Closing speed**

With two independently adjustable closing ranges  $(175^{\circ} - 15^{\circ} \text{ and } 15^{\circ} - 0^{\circ})$  the dormakaba BTS 75 V is ideally adaptable to different structural conditions.

#### Backcheck

The integrated mechanical backcheck function protects the wall and door from damage caused by excessively vigorous opening.

#### Fixed hold-open (option)

With the fixed hold-open function the door can be held open at an angle of 90° or 105°, depending on model. Not suitable for use on Fire doors.

- 1 Adjustable closing speed in the range 175° 15°
- ${\bf 2}\,$  Adjustable closing speed in the range 15° 0°
- **3** Mechanical backcheck (from approx. 70°)
- 4 Fixed hold-open at 90° (option)
- **5** Adjustable spring strength (EN 2-5)

# **Our products**



## Mechanical Key Systems

Systems that enable access rights and key control to all rooms within the premises



## Interior Glass Systems

System solutions made from glass for a wide range of everyday and office applications



## Lodging Systems

Hotel locks and locking systems as well as access management solutions for holiday homes



## Electronic Access & Data

Electronic access control and workforce management for efficient access management, security and data collection



## Door Hardware

Solutions for residential or commercial projects



## Entrance Systems

Automated access solutions for convenient access to buildings



## Safe Locks

Security locks for preventing unauthorized access to goods, valuables, information or hazardous substances



## Services

Tailor-made services and customized maintenance for long-term functional integrity of access and security solutions

## dormakaba UK & Ireland

E: info.gb@dormakaba.com

Wilbury Way, Hitchin Hertfordshire SG4 0AB T: +44(0)1462 477600 F: +44(0)1462 477601