## **VIVID 8000 SERIES**

## **Phoenix Commercial Lever Series**









#### **Features**

- Suitable for 35~50mm thick doors
- 70mm backset as standard
- Lever Zinc Alloy
- Knob Brass SCP
- Chassis Steel
- Stainless Steel Latchbolt
- Stainless Steel T Strike Plate
- C4, 6 pin keyway
- ▶ Restricted keying compatible
- ▶ Fire tested to AS 1530.4-2014
- Complies with AS 1428:1-2009
- ▶ 400,000 cycle tested

#### **Finishes**

- ▶ SC Satin Chrome
- ▶ BK Black (Excludes CKL models)

#### Entrance



OUTSIDE:

Locked by pushing inside button. Turning key releases inside button leaving lever unlocked

INSIDE:

Lever is always free for exit

#### Storeroom



OUTSIDE: Rigid lever at all times. Key retracts latch only

INSIDE: Lever is always free for exit

#### Privacy



OUTSIDE:

Locked by pushing inside button. Emergency tool, screwdriver or coin inserted into outside slot & turning to release button, leaving lever unlocked. Anti-lockout "kick-off" as standard

INSIDE: Le

Lever is always free for exit

#### Passage



OUTSIDE: Lever is always free

INSIDE: Lever is always free

#### Classroom



OUTSIDE:

Key locks & unlocks outside lever only

INSIDE: Lever is always free for exit

#### Double Vestibule



OUTSIDE: Rigid lever at all times. Key retracts latch only

INSIDE: Rigid lever at all times. Key retracts latch only

#### **Double Communicating**



OUTSIDE:

Key locks & unlocks both sides

INSIDE: Key locks & unlocks both sides

### Escape / Half Set



OUTSIDE: Blank plate

INSIDE: Lever is always free for exit

### Knob / Lever Vestibule



OUTSIDE: Rigid knob at all times. Key retracts latch only

INSIDE: Lever is always free for exit

#### Knob / Lever Entrance



OUTSIDE: Locked by pushing inside button. Turning key

releases inside button leaving knob unlocked

**INSIDE:** Lever is always free for exit

JMA Hardware Pty Ltd Phoenix CL Series

# **VIVID 8000 SERIES**

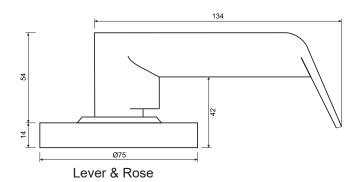
# Phoenix Commercial Lever Series

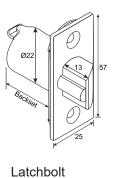


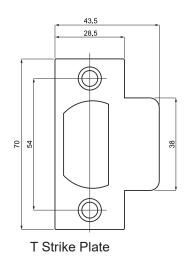
#### **Available Models**

Part Code	Description	Finishes
CL8000D-**	Phoenix Commercial Lever Entrance Set	SC, BK
CL8062D-**	Phoenix Commercial Lever Storeroom Set	SC, BK
CL8030D-**	Phoenix Commercial Lever Privacy Set	SC, BK
CL8082D-**	Phoenix Commercial Lever Passage Set	SC, BK
CL8012D-**	Phoenix Commercial Lever Classroom Set	SC, BK
CL8095D-**	Phoenix Commercial Lever Double Vestibule Set	SC, BK
CL8011D-**	Phoenix Commercial Lever Double Communicating Set	SC, BK
CL8052D-**	Phoenix Commercial Lever Escape / Half Set	SC
CKL8062D-**	Phoenix Commercial Knob / Lever Escape Set	SC
CKL8000D-**	Phoenix Commercial Knob / Lever Entrance Set	SC
** Denotes finish		

#### **Dimensions**







#### **Spare Parts & Accessories**

- ▶ C60D 60mm deadlatch latchbolt
- ► C70D 70mm deadlatch latchbolt
- ▶ LET60127 60~127mm latch extension tube
- ▶ **LET70127** 70~127mm latch extension tube
- ► CLSPACE Rose spacing ring



JMA Hardware Pty Ltd Phoenix CL Series