+

# fire rated





#### What is fire rated?

• To achieve maximum integrity of a fire door, the door furniture must withstand extreme heat conditions without fail. The Trio range has passed a 2 hour fire rating.

#### When is fire rated used?

• The Building Code of Australia requires that new commercial building construction have fire rating measures in place (either passive or active) to prevent the spread of flames and to minimise structural damage.

### Why use Trio?

- The Trio fire rated range has been tested to Australian / New Zealand Standard 1905, Part 1 2005 and BS 476: Part 22 1987 and has a 2 hour passed rating.
- Trio's reputation and success has been based on delivering the highest level of quality products for the past 40 years.
- Suitable to suit all fire door sizes and designs.
- The Trio designs suit commercial applications, where maximum application durability is required, while also providing stylish designs.
- Available in Retail and Trade packaging to accommodate different market users.



8.01

# lock & lever range



#### features

- Cylindrical chassis knob set
- Fire Rated 2 hours to AS1905.1-1997
- Commercial Heavy Duty Grade 2

#### specifications

- Satin Stainless Steel Finish
- CL series spherical knob set
- 70mm Backset (optional 60mm or 127mm)
- For door thickness: 35-45mm

#### range and function

#### R21-K307SS

#### Function: **Entrance**

Outside knob will become locked when inside button is pushed. To unlock, key must be used on outside knob which will release the inside knob. Inside knob is always unlocked providing emergency exit.

#### R21-K3062SS

#### Function: **Storeroom**

Outside knob always remains locked, requiring key opening to operate. Inside knob is always unlocked providing emergency exit.

#### R21-K3082SS

#### Function: Passage

Both outside and inside knobs always remain unlocked.

#### R21-KL3007

#### Function: **Entrance**

Outside knob will become locked when inside lever button is pushed to unlock. Key must be used on the outside knob which releases inside lever.



#### features

- Cylindrical chassis lever set
- Fire Rated 2 hours to AS1905.1-1997
- Commercial Heavy Duty Grade 2

#### specifications

- Satin Stainless Steel Finish
- 70mm Backset (optional 60mm or 127mm)
- For door thickness: 35-45mm

#### range and function

#### R21-L8000SC

#### Function: **Entrance**

Outside lever becomes locked when inside button is pushed. To unlock, key must be used on outside lever which releases inside lever. Inside lever is always unlocked providing emergency exit.

#### R21-L8012SC

#### Function: Classroom

Outside lever is locked or unlocked by key. When locked, a key must be used from the outside to unlock the lockset. The inside lever is always unlocked providing emergency exit.

#### R21-L8052SC

#### Function: Connecting Room

Deadlocking latchbolt operates from the inside only. Blank plate outside.

#### R21-L8062SC

#### Function: Storeroom

Outside lever always remains locked, requiring key to operate. Inside lever is always unlocked providing emergency exit.

#### R21-L8082SC

#### Function: Passage

Both outside and inside levers always remain unlocked.



8.02

# door closer range

#### features

- Adjustable closing force, closing speed and latching action
- Adjustable backcheck
- Suitable for left and right hand doors
- Parallel arm bracket included

#### fixing

- Suitable for standard fixing on the pull side and transom fixing on the push
- Suitable for parallel arm installation

#### range and specifications

# DC 3050 Max door leaf width 955mm Max door height 2000-2200mm Door weight up to 50kg

Max door opening angle approx  ${\bf 180 \ degrees}$ 

Closer spring size 3

DC 4080

Max door leaf width 1100mm
Max door height 2000-2200mm
Door weight up to <b>80kg</b>
Max door opening angle approx <b>180 degrees</b>

Max door opening angle approx **180 degrees**Closer spring size **4** 

# Max door leaf width 1400mm Max door height 2000-2200mm Door weight up to 120kg Max door opening angle approx 180 degrees Closer spring size 5





# **Fire Rated Knob Sets**

## тыбе) craftsman

Product Name	Description	Finish	Pack type	Qty per pack	Code	Barcode
Entrance Knob	70mm backset	Satin Stainless Steel	trade	10	R21-K3007SS	9 328879 101262
Storeroom Knob	70mm backset	Satin Stainless Steel	trade	10	R21-K3062SS	9    3 2 8 8 7 9    1 0 1 2 8 6
Passage Knob	70mm backset	Satin Stainless Steel	trade	10	R21-K3082SS	9 328879 101279
Entrance Knob / Lever	70mm backset	Satin Stainless Steel	trade	10	R21-KL3007	9   3 2 8 8 7 9    1 1 2 1 9 0
Latch	6omm	Satin Stainless Steel	trade	10	R21-L60SC	9   3 2 8 8 7 9   1 1 2 3 7 4
Latch	70mm	Satin Chrome	trade	10	R21-L70SC	9   3 2 8 8 7 9   1 1 2 3 8 1

#### **Entrance Knob**

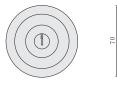


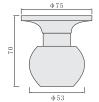




#### Storeroom Knob

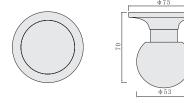






#### Passage Knob



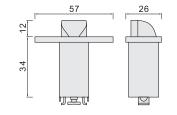


#### Entrance Knob / Lever

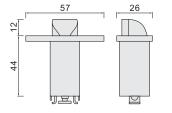


Latch









8.04 trioaustralia.com.au

# **Fire Rated Lever Sets**



Product Name	Description	Finish	Pack type	Qty per pack	Code	Barcode
Entrance Lever	70mm backset	Satin Chrome	trade	10	R21-L8000SC	9    3 2 8 8 7 9    1 0 1 2 1 7
Classroom Lever	70mm backset	Satin Chrome	trade	10	R21-L8012SC	9 328879 101248
Connecting Room Lever	70mm backset	Satin Chrome	trade	10	R21-L8052SC	9    328879    101255
Storeroom Lever	70mm backset	Satin Chrome	trade	10	R21-L8062SC	9    328879    101231
Passage Lever	70mm backset	Satin Chrome	trade	10	R21-L8082SC	9    328879    101224





Classroom Lever



**Connecting Room Lever** 



**Storeroom Lever** 



Passage Lever

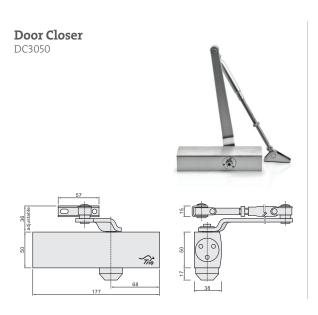


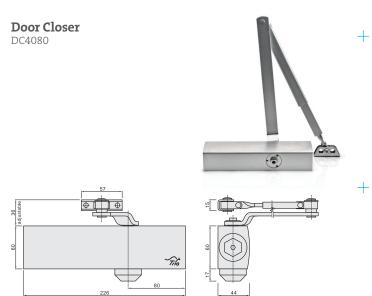
TRIOD

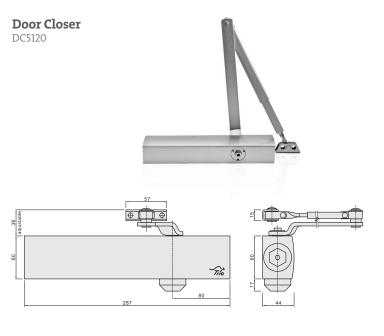
trioaustralia.com.au 8.05

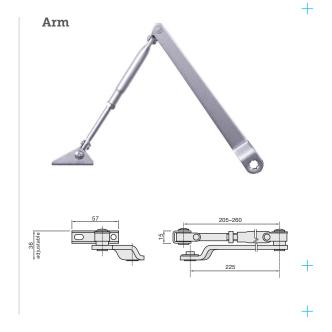
## **Door Closer** ருகிcraftsman











TRIOD

8.06 trioaustralia.com.au