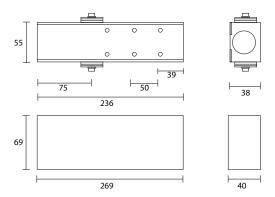


A heavy duty, but slimline power adjustable overhead door closer, suitable for schools, public buildings, offices, hotels and hospitals.



All dimensions in mm.

## **Product Specification**

Power size (adjustable by spring)			
EN2 (up to 850mm / 45kg)	Yes		
EN3 (up to 950mm / 60kg)	Yes		
EN4 (up to 1100mm / 80kg)	Yes		
EN5 (up to 1250mm / 110kg)	Yes		
Mechanism	Rack and Pinion		
Adjustable closing speed	Yes		
Adjustable latch action	Yes		
Adjustable delayed action	Optional		
Adjustable back check	Yes		
Max door width (mm)	1250		
Max door weight (kg)	110		
Opening angle	180°		
DDA (Min door width 835mm)	Fig 1		
DDA (Min door width 728mm)	Fig 66		
LH and RH doors - universal application	Yes		
Fire Rated (BS EN 1634-1: 2000)	Yes		
Tested to BS EN1154: 1997	Yes		

## TS9205 Series Options

Hold-open arm (Not to be used on fire doors)	Optional
Slide arm	Optional
Drop plate	Optional
Available finishes	All

Optional: Not CE or Certifire approved

### BS EN 1154 Classification

TS9205 door closers have been independently tested to conform with the EN 1154 performance standard. They are CE marked and classified as follows:

#### Standard Arm Fig 1

3 4

The TS9205 high efficiency door closer is' Engineered to Perform', assisting door sets meet the requirement of Approved Document M and BS8300 recommendations.

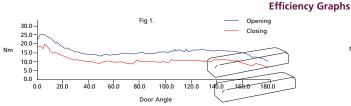
#### BS EN 1634 Fire Test

TS9205 closers have been tested to BS EN 1634 for 30, 60 and 120 minutes on timber doorsets, and 240 minutes on metal doorsets. (Fig 1, 61, 66, and slide arm applications)





Certificate No. WQM 132

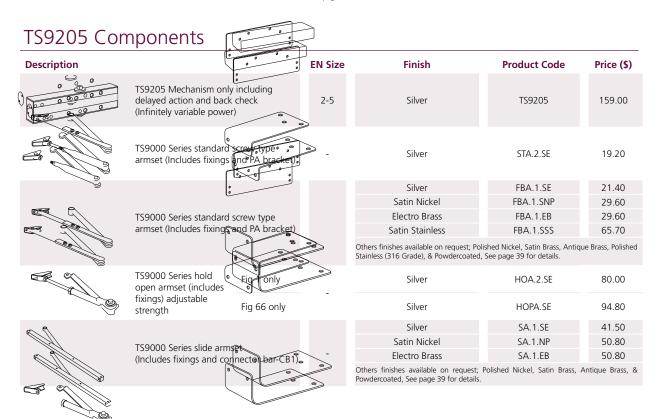


#### 30.0 Closing 20.0 10.0 5.0 0.0 40.0 60.0 120.0 0.0 Door Angle

## **TS9205 Kits**

Description		EN Size	Finish	<b>Product Code</b>	Price (\$)
	TS9205 Slimline architectural door closer standard unit with back theck, delayed action, screw type or flat bar armset, trimplate body, cap and PA bracket.	2-5	Silver	TS.9205.FB.SE	180.40
com	TS9205 Slimline architectural door closer combined unit with back check, delayed action, flat bar armset, semi-radius cover and PA bracket.	2-5	Silver	TS.9205.SRFB.SESE	203.20
		2-5	Satin Nickel	TS.9205.SRFB.SNPSNP	220.50
		2-5	Electro Brass	TS.9205.SRFB.EBEB	220.50
		2-5	Satin Stainless (316 Grade)	TS.9205.SRFB.SSSSSS	275.50
10					

Others finishes available on request; Polished Nickel, Polished Stainless (316 Grade), & Powdercoated, See page 39 for details





# TS9205 Components

Description		EN Size	Finish	Product Code	Price (\$)
			Silver	SR.90.SE	22.80
			Satin Nickel	SR.90.SNP	31.90
			Electro Brass	SR.90.EB	31.90
	TS9000 Series semi radius cover	-	Satin Stainless (316 Grade)	SR.90.SSS	50.80
			Others finishes available on request; Polished Nickel, Polished Stainless (316 Grade), Powdercoated, Polished Brass, Satin Brass, Bronze, Antique Brass, Satin Aluminium & Polished Aluminium, See page 39 for details.		
			Silver	SQ.90.SE	22.80
$\sim$			Satin Nickel	SQ.90.SNP	31.90
	TC0000 C	-	Electro Brass	SQ.90.EB	31.90
	TS9000 Series square cover		Satin Stainless (316 Grade)	SQ.90.SSS	50.80
-			Others finishes available on request; Polished Nickel, Polished Stainless (316 Grade), Powdercoated, Satin Aluminium & Polished Aluminium, See page 39 for details.		
_			Silver	DP.95.SE	38.60
• • •	TS9205 Drop plate		Satin Nickel	DP.95.SNP	47.80
	(Includes fixing kit)	-	Electro Brass	DP.95.EB	47.80
			Polished Nickel also available on request, See page 39 for details.		
			Silver	PAB.1.SE	7.80
			Gold	PAB.1.GE	7.80
	TS9000 Series parallel arm bracket (Includes fixings)	-	Satin Nickel	PAB.1.SNP	10.10
			Electro Brass	PAB.1.EB	10.10
			Others finishes available on request; Black, Gold, Polished Nickel & Powdercoated, See page 39 for details.		
			Silver	AB.1.SE	12.30
	TS9000 Series architrave bracket (Includes fixings)		Satin Nickel	AB.1.SNP	22.70
		-	Electro Brass	AB.1.EB	22.70
			Satin Stainless (316 Grade)	AB.1.SSS	29.70
			Others finishes available on request; Black, Polished Nickel, Polished Stainless Steel (316 Grade) & Powdercoated, See page 39 for details.		
	S9000 Series fixings pack	-	Silver	FIX.90.SE	7.30
	'B' rail slide arm fixing pack	-	Silver	FIX.B.SE	7.30
	Shoe plate		Silver	SP.1.SE	14.30

